
Caspian® CTFF

Education | Healthcare | Leisure and sport | Office | Hospitality | Retail | Showroom





Caspian CTFF fits into 600mm x 600mm or 600mm x 1200mm ceiling tile, providing easy access for both installation and maintenance

Caspian fan convectors are both a practical and high quality heating solution for any commercial project

Incorporating the latest EC motor technology, which can result in running-cost savings as high as 70%, and with variable speed control as standard, the Caspian delivers heat quickly and quietly.

It is possible to have master and slave Caspian fan convectors that integrate the entire range of EC Caspian products. Please contact either our sales team or technical team to ensure that this is correctly specified

Caspians are compatible with most types of wet central heating systems, functioning equally efficiently with conventional boilers, biomass technology or ground or air source heat pumps

EC versions are now available with Caspian Smart Controls, for more information please visit our website: https://smithsep.co.uk/catalogue/caspian-smart-controls/

Product Information

Motor

EC (BMS compliant).

Finish

Casing: zinc-coated steel 1.2mm. Polyester powdercoated: white RAL 9010. Available to special order in any colour.

Filter

Class G2, 100% polyester, non-washable.

Installation

Suitable for two-pipe central heating systems.

Maximum installation height for high or ceiling mounting, - 4m to

Pipework access holes on the rear and underside.

Key operated front access panels.

Bleed valve accessible on removal of front casing.

Unit must be earthed.

Commissioning

Check water is hot enough to activate the low temperature cut-out thermostat.

Controls

See accessories table.

Specification

To specify state:

Fan Convector with EC motor, in 1.2mm zinc coated steel, 595mm x 595mm or 595mm x 1195mm. With variable heat output controller. As Smith's Caspian CTFF60/120



Technical Data

Heat output - EC

Model Reference	Fan Speed	Control Voltage VDC	40°C MWT	45°C MWT	50°C MWT	55°C MWT	60°C MWT	65°C MWT	70°C MWT	75°C MWT	80°C MWT
EC 60	Low	3.4	0.85	1.20	1.45	1.80	2.16	2.35	2.73	3.08	3.40
	Mid	4.9	1.02	1.53	1.92	2.37	2.76	3.18	3.58	4.05	4.38
	High	6.4	1.18	1.85	2.38	2.93	3.36	4.00	4.43	5.02	5.36
EC 120	Low	3.1	1.62	2.34	3.32	3.98	4.71	5.62	6.32	6.99	7.61
	Mid	4.3	2.31	3.25	4.27	5.15	6.07	7.02	7.91	8.74	9.60
	High	5.5	2.99	4.15	5.21	6.31	7.42	8.41	9.50	10.48	11.59

Model Reference	Fan Speed	Air Volume (m³/h)	Air Volume (l/s)	Specific Fan Power w/ls	Power Consumption (W)	NR in typical room*	Hydraulic Resistance (KPA)	Nominal Weight (KG)	Water Capacity (L)
	Low	201.00	55.90	0.14	8.00	34.00	1.38		
EC 60	Mid	290.50	80.75	0.26	21.00	41.50	1.69	23.00	0.92
	High	380.00	105.60	0.32	34.00	49.50	2.00		
	Low	419.30	116.50	0.14	16.00	34.00	17.78		
EC 120	Mid	549.65	152.68	0.26	40.00	42.00	20.59	45.00	2.08
	High	680.00	188.89	0.34	64.00	49.96	23.40		

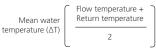
^{*}a typical room is taken as a room with a volume of 173m³ and a reverberation time of 0.8 seconds at 500 Hz with one unit installed, situated against a wall or ceiling (radiating noise in a quartersphere). No allowance is made for attenuation provided by ceilings, enclosures or ductwork. Outputs based upon testing at EN442: 2014 using mean water temperature and an entering air temperature of 20°C with a 10°C temperature drop between flow and return.

Correction factors

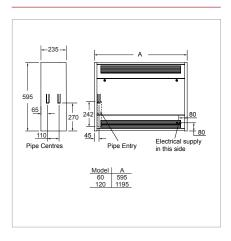
Mean Water Temp °C	45 - 80					
Water Temperature drop °C		5	10	15	20	
Entering Air Temperature °C	15	1.13	1.10	1.07	1.05	
	18	1.08	1.05	1.02	0.99	
	20	1.04	1.00	0.95	0.89	
	25	0.93	0.91	0.89	0.86	

Factors are approximate data based upon a standard coil.

How to calculate Mean Water Temperature



Dimensions



Ordering Guide

Model	Packed Wt (kg)	Product Code			
CASPIAN CTFF60EC	HPCA29004				
CASPIAN CTFF60 C/W REMOTE SMART CONTROL 23					
CASPIAN CTFF120EC 45					
CASPIAN CTFF120 C/W REMOTE SMART CONTROL 45					
Accessories					
FLEXIBLE HOSES 22MM PAIR					
ROOM THERMOSTAT HARD WIRED					
ROOM THERMOSTAT TAMPER PROOF					
CASPIAN PROPORTIONAL HEAT OUTPUT CONTROLLER 15°-25° REMOTE SENSOR (EC)					
CASPIAN PROPORTIONAL HEAT OUTPUT CONTROLLER 11°-21° REMOTE SENSOR (EC)					
BLANK CONFIGURABLE PROPORTIONAL HEAT OUTPUT CONTROLLER (PROGRAMMED AT FACTORY)					
CASPIAN ADJUSTABLE LOW TEMPERATURE CUT-OUT					
CASPIAN EXTERNAL CONTROL HARNESS (EC)					
CASPIAN EC LINKING KIT (MASTER/SLAVE)					
CASPIAN REMOTE SWITCHING ON/OFF RELAY (24V AC COIL)					

